



Scoping Review

The Association Between Hospital Financial Performance and the Quality of Care – A Scoping Literature Review



Katarzyna Dubas-Jakóbczyk^{1*©}, Ewa Kocot^{1®}, Marzena Tambor^{1®}, Przemysław Szetela^{1®}, Olga Kostrzewska², Richard B. Siegrist Jr³, Wilm Quentin^{4,5®}

Abstract

Background: Improving the quality of hospital care is an important policy objective. Hospitals operate under pressure to contain costs and might face challenges related to financial deficits. The objective of this paper was to identify and map the available evidence on the association between hospital financial performance (FP) and quality of care (Q).

Methods: A scoping review was performed. Searches were conducted in 7 databases: Medline via PubMed, EMBASE, Web of Science, Scopus, EconLit, ABI/INFORM, and Business Source Complete. The search strategy combined multiple terms from 3 topics: hospital AND FP AND Q. The collected data were analysed using both quantitative and qualitative methods.

Results: 10 503 records were screened and 151 full text papers analysed. A total of 69 papers were included (60 empirical, 2 theoretical, 5 literature reviews, and 2 dissertations). The majority of identified studies were published within the last decade (2010-2021). Most empirical studies had been conducted in the United States (55/60), used cross-sectional approaches (32/60) and applied diverse regression models with FP measures as dependent variables, thus measuring the impact of Q on hospitals FP (34/60). The comparability of the studies' results is limited due to differences in applied methods and settings. Yet, the general overview shows that in almost half of the cases the association between hospital FP and Q was positive, while no study showed a clear negative association.

Conclusion: This scoping review provides an overview of the available literature on the association between hospital FP and Q. The results highlight numerous research gaps: (1) systematic reviews and meta-analyses of existing studies with similar measures of FP and Q are unavailable, (2) further methodological/conceptual work is needed on the metrics measuring hospital FP and Q, and (3) more empirical studies should analyse the association between FP and Q in non-US healthcare settings.

Keywords: Hospital, Financial Performance, Profit, Quality of Care, Indicator

Copyright: © 2022 The Author(s); Published by Kerman University of Medical Sciences. This is an open-access article distributed under the terms of the Creative Commons Attribution License (https://creativecommons.org/licenses/by/4.0), which permits unrestricted use, distribution, and reproduction in any medium, provided the original work is properly cited.

Citation: Dubas-Jakóbczyk K, Kocot E, Tambor M, et al. The association between hospital financial performance and the quality of care – a scoping literature review. *Int J Health Policy Manag.* 2022;11(12):2816–2828. doi:10.34172/ijhpm.2022.6957

Article History:

Received: 20 November 2021 Accepted: 20 July 2022 ePublished: 16 August 2022

*Correspondence to: Katarzyna Dubas-Jakóbczyk Email: Katarzyna.Dubas@uj.edu.pl

Background

Improving the quality of hospital care has been an important policy objective for more than three decades.¹⁻³ Numerous organizations have developed guidelines on strategies aimed at quality improvement in hospital settings,^{4,5} while the scope of the empirical evidence on the effectiveness of different approaches is also growing.^{2,3,6} At the same time, hospitals around the world are operating under pressure to contain costs^{7,8} and might face challenges related to financial deficits.⁹⁻¹¹ The potential trade-off between costs and quality in healthcare has been broadly discussed in the literature^{1,12,13} with a recent systematic review of empirical studies on the relationship between hospital costs/prices and the quality of care (Q)¹⁴ showing mixed results.

In general, the literature suggests that the association between hospital financial performance (FP) and the Q can go in two directions. ^{15,16} On the one hand, high Q might lead to better financial outcomes. This can be the case if Q is an

important determinant of patient choice of provider, 17,18 thus increasing demand and hospital revenues. For example, a study from the United States showed that improvement of a hospital's ranking in the publicly reported quality metrics was associated with a 5% increase in the number of patients.¹⁹ In addition, pay for quality or pay for performance programmes may provide financial bonuses to hospitals meeting predefined quality standards.6 Finally, Q can also improve hospital FP by generating savings and avoiding waste, eg, by avoiding the costs of adverse events or rehospitalizations. On the other hand, hospitals that are more financially stable (eg, generating profits) will likely have greater capacity to invest in quality improvement. This may involve paying higher wages and employing better specialists as well as investing in modern information technology solutions which support quality improvement programmes (Figure 1). Nevertheless, the scope and the underlying mechanisms of these associations have not yet been thoroughly analysed.

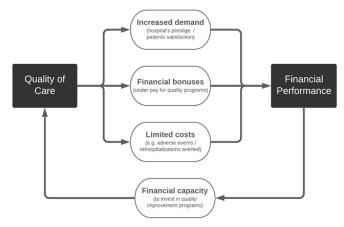


Figure 1. General Overview of the Association Between Hospital Financial Performance and Quality of Care. Source: authors' own work.

Two previous literature reviews on the association between hospital FP and Q exist. However, one included only studies from the United States, ¹⁵ while the other was conducted more than a decade ago. ¹⁶ Also, both reviews included studies where FP was measured by proxy data, eg, solely costs or revenues, and not the actual FP ratio (eg, the relation of revenues to costs). There are also several literature reviews/studies focusing on or including the evaluation of pay for quality/ performance programmes in hospital settings. ^{6,21,21} Yet, in the case of those, the authors were mainly interested in the impact of participation in the incentive program on Q (eg, patient outcomes), while the overall hospital financial standing was not analysed.

The general objective of this scoping review was to identify and map the available evidence on the association between hospital FP and Q. As both the hospitals' 'FP' and 'Q' constitute complex and multidimensional concepts, we aimed to classify the available literature and provide a broad overview of the topic. We have not applied a publication date limit and have included both quantitative and qualitative empirical studies as well as theoretical papers and grey literature. In addition, this scoping review aimed to identify the gaps in the literature and to define research questions for a future systematic review.

Methods

The review follows the six-stage methodological framework outlined by Arksey and O'Malley²² and further developed by Levac et al.²³ For the reporting we have utilized the PRISMA extension for Scoping Reviews (PRISMA-ScR) checklist²⁴ (Supplementary file 1). The final searches were conducted in August 2021. This project has been registered through the Open Science Framework²⁵ and the review protocol has been published in a peer-reviewed journal.²⁶

Defining the Research Questions

The following specific research questions (RQ) were formulated:

- RQ1 What types of studies/papers were conducted/ published?
- RQ2 What type of conceptual/theoretical framework was applied?
- RQ3 What type of association was being assessed?

- RQ4 How was the FP defined and measured?
- RQ5 How was the Q defined and measured?
- RQ6 What association was identified?
- RG7 What limitations were stated?

Identifying Relevant Literature

Searches were conducted in seven electronic databases: (1) Medline via PubMed, (2) EMBASE via OVID, (3) the Web of Science Core Collection, (4) Scopus, (5) EconLit, (6) ABI/INFORM, and (7) Business Source Complete. The search strategy combined terms from three topics: (1) hospital AND (2) financial performance AND (3) quality of care (Table 1). Terms were searched as keywords in the title and/or abstract without a publication date limit.

The reference lists of relevant papers were visually scanned with the aim of identifying further studies of interest. Also, grey literature was searched by screening the websites of 21 international and national organizations dealing with hospital performance and/or Q. Supplementary file 2 presents a list of websites screened as well as the operationalisation of the search strategy for the different databases.

Study Selection

The Mendeley reference manager was used for the record selection process. The selection consisted of two stages: (1) screening a title and abstract and (2) a full-text review. For the first level of screening two researchers (authors of this paper) screened a random 10% sample of records, and compared and discussed their results until consensus was reached. The agreement between them was sufficiently high (92% raw agreement), thus the remaining records were screened by one researcher. The full text articles were assessed independently by two researchers according to the pre-defined inclusion and exclusion criteria. The inclusion and exclusion criteria were as follows:

- 1. Inclusion: both FP and Q are defined and measured; exclusion: only one dimension is measured.
- 2. Inclusion: FP is measured by an FP ratio, ie, a ratio of revenues to costs; exclusion: only proxy data is used, eg, only costs or revenues measures.
- 3. Inclusion: the focus is on the hospital setting; exclusion: studies conducted in nursing homes.

Table 1. Search Terms for the Databases

Topic	Search Terms
Hospital	hospital* OR inpatient*
Financial performance	financial performance OR financial standing OR financial situation OR financial indicator* OR financial condition* OR financial failure OR financial distress OR financial measure* OR financial parameter* OR profit* OR operating margin* OR cash flow OR debt* OR liquidity OR asset turnover
Quality of care	quality OR staff* OR technology OR health outcome* OR patient* safety OR patient* satisfaction OR readmission* OR adverse event* OR complication*

- 4. Inclusion: the association between FP and Q is assessed; exclusion: there is no analysis of association between FP and O.
- 5. Inclusion: the publication is a peer-reviewed empirical study or theoretical paper, technical report, book/chapter, thesis; exclusion: conference abstracts.
- 6. Inclusion: the full text is available in English; exclusion: only the abstract is available in English.

Any discrepancies between the two researchers were addressed by consulting the third researcher who took a final decision on paper inclusion.

Data Extraction

Two data extraction and coding templates were developed by the research team: one for empirical studies and another one for other types of studies. Supplementary file 3 presents the data extraction templates. Each section of the templates is related to a specific research question with specific codes assigned for further analysis (where appropriate). In studies with multiple objectives, only the data related to the association between FP and Q were extracted. Data extraction was an iterative process, with the data from a random sample of 10% of the studies extracted by two researchers (authors of this study) independently. Results were then compared and any discrepancies were discussed to ensure consistency. Agreement between the two researchers was sufficiently high (88% raw agreement), thus the data of the remaining studies was extracted by one researcher only.

Collating, Summarizing and Reporting the Results

The collected data were analysed using both quantitative and qualitative (thematic analysis) methods. We classified the empirical studies based on the metrics used to operationalize the concepts of FP and Q: single indicators, multiple indicators and/or complex (composite) measures. In addition, studies were categorized based on existing concepts, ie, the type of ratio analysis used to measure FP (eg, profitability ratio or liquidity ratio, see Gapenski and Pink²⁷), and Donabedian's triad of structure, process, and outcome measures for Q.²⁸ For Q measures, we also classified studies based on the main dimension of quality assessed (ie, adverse events, readmission, patient satisfaction, etc).

Data on the identified associations was extracted by focusing on the results of the statistical analysis and the significance level, followed by coding the overall association between FP and Q as: P – positive, N – negative, L – lack, mixed. For example, in the case of studies where Q was measured by readmission ratios, and the statistical analysis

showed a negative, statistically significant correlation – ie, with a decrease in the number of readmissions, the hospital profits increased – the overall association between Q and hospital FP was coded as positive – ie, an improvement in quality was correlated with an improvement in FP.

Consultation Process and Engagement of Knowledge Users

The preliminary findings were shared with the relevant stakeholders during a scientific seminar held by the leading author's university department and presented at an international (European Public Health) conference.²⁹

Results

Search Results

The search of seven databases identified 20,396 relevant citations. Supplementary file 2 presents results for each database. After removing duplicates, 10503 records were screened. Based on titles and abstracts, 151 full text papers were obtained for further analysis, of which 89 studies were excluded for not meeting the eligibility criteria. The most common reason for exclusion was the lack of FP measures, eg, only costs or expenditures were presented. After full-text analysis, 62 papers were classified as meeting the eligibility criteria. Screening their reference lists resulted in the inclusion of an additional 7 papers. Therefore, a total number of 69 papers were included 15,16,30-97 as presented in the PRISMA flow diagram (Figure 2). Supplementary file 4 presents the list of included studies by year and type of publication, with full reference data.

Types of Studies

Among the 69 included papers there are 60 empirical studies,³⁷⁻⁹⁶ two theoretical papers,^{30,31} five literature reviews, 15,16,32-34 and two PhD dissertations. 35,36 The majority of studies (59%, 41/69) were published during the last decade (between 2010 and 2021) (Figure 3). Among the 60 empirical studies, a vast majority (92%, 55/60) were focused on the US market. Only five of the identified empirical studies were conducted in other countries: two in the United Kingdom, 78,93 one each in Japan, 56 Belgium 96 and Austria.⁹¹ Of the five literature reviews two were focused on the association between FP and Q,15,16 yet covered a rather broad FP definition (eg, including studies where only costs and/or revenue indicators were used). One review focused on the association between the hospital's clinical technology and financial outcomes³³ while the remaining two provided a rather broad overview of studies on different organizational (including Q) and environmental factors affecting hospital

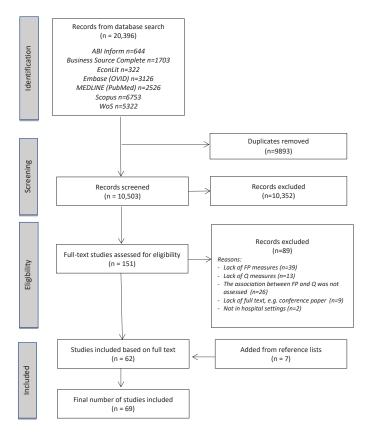


Figure 2. PRISMA Flow Diagram. Abbreviations: PRISMA, Preferred Reporting Items for Systematic Reviews and Meta-Analyses; FP, financial performance; Q, quality of care.

FP.^{32,34} The two theoretical papers^{30,31} provided descriptions of multidimensional conceptual frameworks linking elements of quality and financial measures. Finally, the two PhD dissertations were also focused on the US hospital market and included regional, empirical analyses on the association between clinical quality³⁵ or patient satisfaction³⁶ and FP (Supplementary file 5).

Conceptual Framework Used

In about half of the empirical papers (29/60) the authors described a conceptual/theoretical framework used for analysing the association between FP and Q (Supplementary file 6). Often the authors made direct reference to some

previously published theory. For example: the economic theory of hospital behaviour based on Newhouse⁹⁷ and/or Hoerger⁹⁸ was referred to in four studies^{79,81,82,86} while the resource-based theory by Barney⁹⁹ or the resource dependence theory by Pfeffer and Salancik¹⁰⁰ were referred to in four^{47,55,77,90} and three^{67,73,74} studies respectively. Other studies developed their own frameworks, which postulated how different factors embedded in a hospitals' internal (including Q) and/or external environment can affect its FP.^{49,57-59,84,86}

Empirical Studies Overview

Table 2 presents a general overview of the 60 empirical studies, ordered according to the type of association assessed.

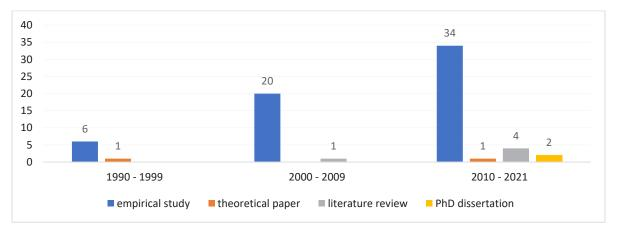


Figure 3. Number and Type of Included Studies Per Publication Period.

2820

Table 2. Empirical Studies Overview

Study	1		Methods			FP			Quality			Outcome	Limitations
Ref.	First Author/s and Publication Year	Country	Study Design ^a	Hospital Sample ^b	Type/Direction of Association Being Assessed*	Level ^c	Category ^d	Measures ^e	Area	Category ^f	Measures ^e	Overall Assessment of Association**	
37	Alexander et al/2006	US	LT	N	Q→FP	Н	0	S	Mix	S, P	M	Mixed	n/s
38	Ammori et al/2007	US	CS	CS	Q→FP	Н	Р	S	Adverse events	0	S	Р	D, M
39	Ammori et al/2008	US	CS	CS	Q→FP	Н	Р	S	Adverse events	0	M	L	M
40	Asagbra et al/2019	US	LT	N	Q→FP	Н	Р, О	M	HIT**	S	С	Р	D
41	Beauvais et al/2019	US	CS	N	Q→FP	Н	Р	M	Mix	S, P, O	С	Р	D, M
42	Brooks et al/2021	US	CS	R	Q→FP	Н	Р	S	Staff	S	S	L	D, M
43	Clement et al/2014	US	LT	CS	Q→FP	Р	Р	M	Readmissions	Р	S	Mixed	D
44	Dimick et al/2006	US	CS	CS	Q→FP	Р	Р	M	Adverse events	0	С	Р	D, M
45	Eappen et al/2013	US	CS	R	Q→FP	Р	Р	S	Adverse events	0	M	Mixed	D, M
46	Englesbe et al/2006	US	CS	CS	Q→FP	Р	Р	S	Adverse events	0	S	Р	D, M
47	Everhart et al/2013	US	CS	R	Q→FP	Н	Р	S	Staff	S	S	Mixed	D, M
48	Flynn et al/2014	US	CS	CS	Q→FP	Р	Р	S	Adverse events	0	S	Р	D
49	Harkey and Vraciu/1992	US	CS	R	Q→FP	Н	Р	S	Mix	Р	С	Р	n/s
50	Healy et al/2016	US	LT	CS	Q→FP	P	Р	S	Adverse events	0	С	Р	D
51	Hegji and Self/2007	US	CS	R	Q→FP	Р	Р	M	Process of care	S, P	M	Mixed	D
52	Hegji and Self/2009	US	CS	N	Q→FP	P	Р	S	Process of care	Р	M	Mixed	n/s
53	Hegji/2006	US	CS	R	Q→FP	Н	Р	S	Process of care	Р	M	L	D
54	Ho et al/2010	US	CS	CS	Q→FP	Р	Р	S	Adverse events	0	S	Р	D, M
55	Irwin et al/1998	US	LT	R	Q→FP	Н	Р	M	HIT	S	С	Р	D
56	Kodera and Yoneda/2015	Japan	CS	R	Q→FP	Н	Р	S	Accreditation	S, P	M	L	D
57	Li and Collier/2000	US	CS	N	Q→FP	Н	Р, О	M/C	Mix	P, O	M/C	Mixed	D
58	Lim et al/2018	US	CS	R	Q→FP	Н	Р	M	Patient satisfaction	P, O	M	Р	D
59	Maiga and Jacobs/2009	US	CS	N	Q→FP	Н	Р	M	Patient satisfaction	0	S	Р	D, M
60	McCue et al/2003	US	LT	R	Q→FP	Н	Р	S	Mix	S, O	M	L	D, M
61	Nelson et al/1992	US	CS	R	Q→FP	Н	Р, О	М	Patient satisfaction	P, O	М	Р	D, M

Table 2. Continued

Study	Study			Methods					Quality			Outcome	Limitationsg
Ref.	First Author/s and Publication Year	Country	Study Design ^a	Hospital Sample ^b	Type/Direction of Association Being Assessed*	Level ^c	Category ^d	Measures ^e	Area	Category ^f	Measurese	Overall Assessment of Association**	_
62	Nevola et al/2016	US	LT	R	Q→FP	Н	P, O	M	Patient satisfaction	P,O	М	L	D
63	Parente et al/2001	US	LT	N	Q→FP	Н	Р	M	HIT	S	S	Р	D
64	Reiter et al/2012	US	LT	N	Q→FP	Н	Р	S	Staff	S	S	Mixed	D
65	Richter and Muhlestein/2017	US	LT	N	Q→FP	Н	Р	M	Patient satisfaction	Р, О	M	Р	М
66	Self et al/2010	US	CS	R	Q→FP	Р	Р	M	Process of care	Р	М	Mixed	D
67	Upadhyay et al/2019	US	LT	R	Q→FP	Н	Р	S	Readmissions	Р	S	Mixed	D, M
68	Wang et al/2018	US	LT	N	Q→FP	Н	0	S	HIT	S	S	Р	D
69	Wright et al/2016	US	CS	N	Q→FP	Н	Р	S	HIT	Р	S	L	D
70	Zhao et al/2019	US	CS	N	Q→FP	H/P	P, O	M	HIT	S	S	Р	D, M
71	Dong/2015	US	LT	N	FP→Q	Н	P, O	M	Mix	Р	С	Р	D
72	Encinosa and Bernard/2005	US	LT	R	FP→Q	Н	Р	S	Adverse events	0	М	Mixed	D
73	Ginn et al/2011	US	CS	N	FP→Q	Н	P, O	M	HIT	S	С	Mixed	D, M
74	Kazley and Ozcan/2007	US	CS	N	FP→Q	Н	Р	S	HIT	S	S	L	D
75	Lindrooth et al/2013	US	LT	N	FP→Q	Р	Р	M/C	Mortality	0	S	Р	М
76	Ly et al/2011	US	CS	N	FP→Q	Н	Р	S	Mix	Р, О	М	Mixed	М
77	Menachemi et al/2006	US	CS	R	FP→Q	Н	P, O	M	HIT	S	M/C	Р	D, M
78	Nagendran et al/2019	UK	LT	R	FP→Q	Н	Р	S	Mix	Р, О	М	Mixed	D, M
79	Navathe et al/2012	US	LT	N	FP→Q	Р	Р	S	Readmissions	Р	S	L	М
80	Shen and Ginn/2012	US	LT	N	FP→Q	Н	P, O	M	HIT	S	S/C	Mixed	D, M
81	Zhao et al/2008	US	LT	N	FP→Q	Н	P, O	M	Staff	S	М	Mixed	D
82	Bazzoli et al/2007	US	LT	N	Both	H/P	Р	M	Accreditation	S, P	М	Р	D
83	Nguyen et al/2016	US	LT	R	Both	Н	Р	M	Readmissions	Р, О	М	Mixed	D, M
84	Turner et al/2015	US	LT	R	Both	Н	P, O	М	Mix	Р, О	M/C	L	D

Dubas-Jakóbczyk et al

Table 2. Continued

Study	1		Methods			FP			Quality			Outcome	Limitations
Ref.	First Author/s and Publication Year	Country	Study Design ^a	Hospital Sample ^b	Type/Direction of Association Being Assessed*	Level ^c	Category ^d	Measures ^e	Area	Category ^f	Measures ^e	Overall Assessment of Association**	
85	Akinleye et al/2019	US	CS	R	Lack of direction	Н	Р, О	С	Mix	Р, О	С	Mixed	n/s
86	Bazzoli et al/2008	US	LT	R	Lack of direction	Н	Р	M	Adverse events	0	M	Mixed	D
87	Cleverley et al/1992	US	CS	N	Lack of direction	Н	Р	M	Mortality	0	S	Р	D
88	Collum et al/2016	US	LT	N	Lack of direction	Н	Р	M	HIT	S	С	L	D
89	Cowan et al/2006	US	LT	CS	Lack of direction	Р	Р	S	Staff	S, P	С	Р	n/s
90	Crowe et al/2017	US	CS	N	Lack of direction	Н	Р, О	М	Staff	S, P	C/M	P	D, M
91	Dauser et al/2021	Austria	CS	CS	Lack of direction	Р	Р	S	HIT	Р	S	Р	M
92	Hsia and Ahern 1992	US	CS	R	Lack of direction	Р	Р	S	Mix	Р	M	Р	n/s
93	Jenks et al/2014	UK	LT	CS	Lack of direction	Р	Р	S	Adverse events	0	S	Mixed	D
94	Karim et al/2018	US	LT	N	Lack of direction	Н	Р, О	M	Staff	Р	С	Р	D
95	Langland-Orban et al/1996	US	LT	R	Lack of direction	Н	Р	М	Accreditation	S, P	M	P	n/s
96	Pirson et al/2008	Belgium	CS	R	Lack of direction	Р	Р	S	Adverse events	0	S	Р	D, M

Abbreviations: FP, financial performance; Q, quality of care; HIT, health information technology.

^{*}Direction of association between FP and Q is based on the dependent/independent variable in the regression model; **The overall assessment of the association between FP and Q (P – positive, N – negative, L – lack) is based on the results of statistical analyses.

^a CS, cross-sectional; LT, longitudinal.

^b N, national; R, regional; CS, case study.

^c H, hospital; P, patient, procedure.

^d P, profitability; O, other.

^e S, single; M, multiple; C, composite.

^f S, structure; P, process; O, outcome.

g n/s, none stated; D, related to data; M, related to methods.

Methods Applied

Most were observational studies, using either a crosssectional (32) or a longitudinal (28) design. In the majority of cases, diverse forms of public registries/portals were used as data sources. Researchers utilized both national (25) and regional (24) hospital data samples. Some conducted case studies based on data from only one hospital (11). Most studies applied diverse types of regression analyses to analyse data. In 34 studies FP measures were used as dependent variables, thus the impact of Q on FP was assessed. In 11 studies the Q measures were dependent variables (impact of FP on Q), while in three cases researchers developed multiple models and both directions of association were assessed. In the remaining 12 studies, a simple correlation and/or group comparison were applied (thus the direction of the association was not defined). The most often used control variables in the regression models were hospital characteristics (eg, ownership, size, payer mix) and/or patient characteristics.

Financial Performance Dimensions and Measures

In the majority (41) of the empirical studies, the FP was measured at the hospital level. In 17 studies, indicators of profitability per patient/procedure were applied, while in two studies, multiple indicators were used – at both the hospital and the patient level. Researchers used both multiple (minimum two) and single indicators to measure FP, while in the case of three studies, only a composite measure was developed and applied. In general, regardless of the level (hospital vs. patient/procedure) and number of indicators used, diverse profitability indicators were dominant measures of FP (used in 58 out of 60 studies, including 14 studies where profitability indicators were used together with other FP measures, eg, return on assets).

Quality Dimensions and Measures

In terms of quality measures, analysis of the empirical studies showed much more diversity. The studies focused on the following quality areas/themes: existence and/or use of technological innovations, mainly health information technology (HIT) (most commonly level of a specified HIT adoption, including eg, systems for supporting clinical decisions or patients engagement) (12); adverse events (12); measures related to staff qualifications and/or size (7); patient satisfaction (5); readmissions (4); specific measures of process of care in predefined conditions (4); accreditation (3); mortality (2). In the case of the remaining 11 studies, the quality measures covered mixed areas/themes and applied multiple or composite indicators. The latter included, eg, studies where a composite quality metric was developed for the purposes of the study, including several process and outcome of care indicators85 as well as studies where existing composite measures were applied (eg, Leapfrog Hospital Safety Score comprising 28 unique factors⁴¹). In general, many studies (39/60) included multiple and/or composite indicators to analyse different aspects of Q. Half of the studies (30/60) included one or several process indicators, eg, compliance with a standard/recommended set of procedures for specific conditions, often in combination with indicators of outcomes

(11) or structures (8). Almost as many studies (27/60) included one or several outcome indicators, often assessing the prevalence of adverse events (12) or patient satisfaction (5). Many studies also included structural indicators (23/60), often relating to the existence of HIT in hospitals (10) or the availability of certain staff (5).

Identified Associations

Table 3 shows that almost half of the studies (29/60) found a significant positive association between hospital FP and quality (ie, better quality was associated with better FP or vice versa). Positive associations between Q and FP were found for all quality areas except readmissions and processes of care, where results were mixed or not significant. Of the 34 studies which assessed the effect of Q on FP (FP as a dependent variable) 17 found a significant positive association. Of the 11 studies analysing the effect of FP on Q (quality measures as dependent variables) three studies found a significant positive association while six found mixed and two no significant results. In many studies (20/60) the results were mixed, eg, positive for some of the metrics/analyses and not significant for others. No study found a clear negative association between Q and FP. Negative associations were found only in studies using multiple models, with some showing positive and others negative associations, which were classified here as providing mixed results. For example, in one study on adverse events, the occurrence of surgical complications was associated with a higher hospital contribution margin per patient, yet the results varied significantly depending on the payer mix.45

Studies Limitations

In the vast majority of the empirical studies (53 out of 60), the authors indicated important limitations. They were related to the data (27), the methods (6) or both data and methods (20). Data limitations focused mostly on data quality or relatively small sample sizes (often mentioned in studies with regional samples or individual hospital case studies) which might have limited the generalizability of results. Limitations related to the methods focused mainly on the observational character of the studies, which made it possible to identify association, but not causality. There were also limitations specific to a particular quality measure. For example, in six studies focused on adverse events^{38,39,44-46,54} the authors pointed out that they had not assessed the opportunity cost of adverse events, which can prevent potentially profitable patients from occupying hospital beds (thus impacting hospital FP).

Discussion

The relationship between hospital FP and Q has been debated for several decades and two previous reviews have summarized the available literature. However, our review is more recent and relies on a more precise definition of FP. We have excluded studies focusing on proxy measures of solely costs or solely revenues. Such studies are problematic because FP does not necessarily improve if an increase in revenues is offset by a simultaneous increase in costs. Consequently, an association between increasing revenues

Table 3. Overview of Identified Associations Per Type of Association and Quality Area

T (A	Overall Assessment of Association Between FP and Q, Per Number of Studies**										
Type of Association*/Q Area	Q→FP	FP→Q	Both	Lack of Direction	Sum						
ніт	P – 5 L – 1	P – 1 Mixed – 2 L – 1	-	P – 1 L – 1	P – 7 Mixed – 2 L – 3						
Adverse events	P – 6 L – 1 Mixed – 1	Mixed – 1	-	P – 1 Mixed – 2	P – 7 Mixed – 4 L – 1						
Staff	Mixed – 2 L – 1	Mixed – 1	-	P – 3	P – 3 Mixed – 3 L – 1						
Patient satisfaction	P – 4 L – 1	-	-	-	P – 4 L – 1						
Readmissions	Mixed – 2	L-1	Mixed – 1	-	Mixed – 3 L – 1						
Process of care	Mixed – 3 L – 1	-	-	-	Mixed – 3 L – 1						
Accreditation	L-1	-	P-1	P-1	P – 2 L – 1						
Mortality	-	P – 1	-	P – 1	P – 2						
Mix	P – 2 Mixed – 2 L – 1	P – 1 Mixed – 2	L-1	P – 1 Mixed – 1	P – 4 Mixed – 5 L – 2						
Sum	P – 17 Mixed – 10 L – 7	P – 3 Mixed – 6 L – 2	P – 1 Mixed – 1 L – 1	P – 8 Mixed – 3 L – 1	P – 29 Mixed – 20 L – 11						

Abbreviations: FP, financial performance; Q, quality of care; HIT, health information technology.

and improved quality does necessarily indicate an association between quality and FP. Analogically, when improvement in Q is accompanied by increasing cost, this does not have to lead to worsening financial standing if there is also adequate revenue growth. Thus in our review we have included studies with actual indicators of FP, eg, ratios showing the relation of revenues to costs, mostly diverse profitability measures. This review also has a broader geographic scope (includes studies from outside the United States). It provides a broad overview of the available literature, identifies groups of studies using similar methodological approaches, and summarizes the results for different groups of studies.

We identified 69 publications on the association between hospital FP and Q, published between 1992 and 2021. Most empirical studies were from the United States (55/60), used a cross-sectional approach (32/60), and applied diverse regression models (48/60). The majority of studies evaluated the effect of FP on Q; others assessed the effect of Q on FP; while still others looked at both directions or applied simple correlation/group comparison analyses (the direction of association was not defined). Despite important limitations with regard to the comparability of studies' results due to differences in data, methods, and settings, our overview shows that almost half of all studies found a significant positive association between hospital FP and quality, while no study found a clear negative association (Table 3).

Previous studies have postulated that there is a trade-off between quality and costs. ^{12,13} However, our results seem to suggest that a clear trade-off between quality and FP is rather

unlikely. The existing evidence points in the direction of a positive relationship between quality and hospital FP. This means that, at least for certain conditions or in certain contexts, hospitals can simultaneously improve and/or maintain quality and their financial standing (measured mainly by profits). However, given that some of the studies included in the review used relatively simple quality metrics, eg, the existence and use of HIT or the level of inpatient mortality, it is possible that results would be different if more comprehensive quality metrics were used, and if quality was evaluated separately for different clinical conditions. Simple structural indicators, eg, existence of specified HIT or the number of nurses per patient, are problematic also because the link to actual patient care is rather indirect. Similarly, results might be different if FP was measured using more comprehensive indicators that better reflect the multidimensional nature of a hospital's financial standing.101 For example the value of total profit in a given year, can be easily influenced by ad hoc financial transfers/accounting decision. Our results confirm that the association between hospital FP and the Q is complex and multidimensional. Existing theoretical frameworks that are often based on economic and/or institutional theories do not establish a direct link between quality and FP. However, they usually point to a diversity of factors, both internal and external, that might impact hospital performance in terms of both the Q and financial standing. Also, as with any other type of investments, the implementation of quality improvement programs, requires an adequate timeframe and financial resources (eg, start-up costs). In other words, the choice

^{*}Direction of association between FP and Q, based on dependent/independent variable in regression model; **The overall assessment of the association between FP and Q (P – positive, N – negative, L – lack), based on the results of statistical analyses.

of both the variables and methods to assess the association matters. The variables relate to both, the metrics used to measure Q and FP as well as the control variables. In term of the methods, a longitudinal approach is better equipped to capture the association between the two dimensions (eg, the time needed to successfully implement a quality improvement program).

The majority of the identified studies (both overall and empirical ones) were published within the last decade (2010-2021) which suggests a growing interest in this area of research. However, a vast majority of the empirical studies were conducted in the United States. This indicates both the significant importance and interest in the topic in that country, as well as the related issue of data availability. The hospital sector in the United States has developed as a historically commercial market with an abundance of literature/research focused on hospital financial distress and/ or bankruptcy issues. 102-104 The broad scope of the hospital financial data is available via diverse administrative registers, eg, the Healthcare Cost Report Information System operated by the Centers for Medicare and Medicaid Services¹⁰⁵ or the database operated by the American Hospital Association. 106 These types of registers constituted the most common source of financial data in the included studies with a regional or national scope. At the same time, the issues related to quality assurance and monitoring have been strongly embedded in the US system for many years now, with an expansion of hospital care quality data available via public reporting schemes, eg, the Hospital Compare portal at the national level 107 or regional healthcare Q metrics databases, like the Statewide Planning and Research Cooperative System for the state of New York.108

The identification of only a few studies on the association between FP and Q conducted in other countries might be partially related to the lack of data availability. For example, among the four empirical studies conducted in European countries: two were case-studies utilizing primary data from only one hospital91,93; one primarily comprised data from three hospitals,96 while one study only utilized the data available via regional administrative registers.⁷⁸ In general, in European countries the systems for publicly reporting hospital quality metrics are much less developed than in the United States. 109 Also, the issue of hospital's FP might be perceived in Europe from a different perspective than in the United States. In many European countries hospitals exist in a traditionally public sector (public ownership and financing). In many countries, the issue of hospital debts constitutes a permanent concern.10 Yet, to the authors best knowledge there seem to be no literature available on the issues related to measuring and monitoring hospitals financial distress across European health systems. In some countries, eg, Poland, no comprehensive data are available, and as public hospitals do not even have the capacity for bankruptcy, hospitals operating with growing debts have been often accepted by the public, while government was forced to launch numerous debt-relief/ bail-out programs. 110 Similar government-led hospital debtrelief programs have also been seen in Romania, Croatia and Hungary in the last two decades.¹⁰

Our scoping review identified and mapped a broad spectrum of evidence on the association between hospital FP and Q, helping to build a knowledge base around the topic. There are, however, limitations to be noted. First, only publications in English were considered. Secondly, following guidance on conducting scoping reviews¹¹¹ no quality and risk of bias assessment was conducted for the included studies. The latter limits the ability to formulate policy implications. However, our results provide several implications for future research.

Firstly, our results help to define research questions for a future systematic and/or realist review. In a few quality areas, we have identified several studies that used similar methods and metrics, thus enabling a meta-analysis of results as part of a future systematic review. For example, among the studies on the association between adverse events and FP, profit per patient and the existence of surgical complications were often used as the main indicators (Table 3). Similarly, in the case of hospital readmissions, most studies used disease specific 30-day readmission indicators and profit variables. Future research can also include a realist review of the association between specific quality dimensions and hospital FP. This type of review aims at explaining the outcomes of complex intervention programmes¹¹² by focusing on the relationship between the intervention context and mechanism.¹¹³ For example, a realist review of programmes focused on limiting hospital readmissions might help to explain the mechanisms by which this area of quality impacts hospital FP (ie, how readmissions impact hospital costs and, in combination with a programme's financial rewards or penalties, affect the hospital's overall financial condition).

Secondly, our results indicate a research gap on the association between hospital FP and Q outside the US healthcare system. There is a need for both methodological/ conceptual work on the metrics used to define hospital FP and Q as well as empirical studies to analyse the association between them in non-US healthcare settings. From the perspective of health system administrators and hospital managers, our study indicates the need to plan and implement data reporting systems for both hospital quality and financial aspects that would allow such analyses. One can safely assume that the pressure to contain hospital costs and improve Q will only grow in time, as will the need for this type of research. Even in countries with less resources and lack of adequate data registries, the research on the association between hospital FP and Q can be conducted based on a bottom-up approach, with data gathered via dedicated surveys. It is important to build the knowledge base and scientific evidence to support adequate health policy decisions.

Conclusion

This scoping review helps to build a knowledge base around the association between hospital FP and Q. The results suggest that a clear trade-off between these two dimensions is rather unlikely. The existing evidence points in the direction of a positive relationship between quality and hospital FP (in certain contexts, hospitals can simultaneously improve and/ or maintain quality and financial profits). The results help define more precise research questions for a future systematic/

realistic review while pointing out a potential research gap for both methodological/conceptual work on the metrics used to define hospital FP and Q as well as empirical studies to analyse the association between them in non-US healthcare settings.

Ethical issues

Not applicable.

Competing interests

Authors declare that they have no competing interests.

Authors' contributions

All authors meet the authorship criteria and agree to the submission of the manuscript. All authors have made substantial contributions to the conception or design of the work, according to the International Committee of Medical Journal Editors (ICMJE) and to the Committee on Publication Ethics (COPE). Conceptualization: KDJ; Methodology: KDJ, EK, MT, and WQ; Acquisition of data: KDJ, EK, MT, OK, and PS; Data analysis: KDJ, EK, MT, OK, PS, RBS, and WQ; Writing-Original Draft Preparation: KDJ, EK, MT, RBS, and WQ; Supervision: KDJ.

Authors' affiliations

¹Health Economics and Social Security Department, Institute of Public Health, Faculty of Health Sciences, Jagiellonian University Medical College, Krakow, Poland. ²Institute of Public Health, Faculty of Health Sciences, Jagiellonian University Medical College, Krakow, Poland. ³Harvard T.H. Chan School of Public Health, Boston, MA, USA. ⁴Department of Health Care Management, Technische Universität Berlin, Berlin, Germany. ⁵European Observatory on Health Systems and Policies, WHO European Centre for Health Policy Eurostation (Office 07C020), Brussels, Belgium.

Supplementary files

Supplementary file 1. PRISMA-ScR Checklist.

Supplementary file 2. Search Results Per Database and List of Organizational Websites Screened.

Supplementary file 3. Overview of the Extraction Tables.

Supplementary file 4. List of Included Publications With Full Reference Data Per Type and Year of Publication.

Supplementary file 5. Overview of the Non-empirical Studies.

Supplementary file 6. Overview of the Theoretical Frameworks Used in Empirical Studies.

References

- Silow-Carroll S, Alteras T, Meyer JA. Hospital Quality Improvement: Strategies and Lessons from U.S. Hospitals. New York: The Commonwealth Fund; 2007. https://www.commonwealthfund.org/ publications/fund-reports/2007/apr/hospital-quality-improvementstrategies-and-lessons-us-hospitals. Updated April 1, 2007. Accessed August 19, 2021.
- Conry MC, Humphries N, Morgan K, et al. A 10 year (2000-2010) systematic review of interventions to improve quality of care in hospitals.
 BMC Health Serv Res. 2012;12:275. doi:10.1186/1472-6963-12-275
- Busse R, Klazinga N, Panteli D, Quentin W. Improving Healthcare Quality in Europe: Characteristics, Effectiveness and Implementation of Different Strategies. Copenhagen: The European Observatory on Health Systems and Policies, OECD; 2019.
- World Health Organization (WHO). What Are the Best Strategies for Ensuring Quality in Hospitals? WHO; 2003. https://www.euro.who.int/_ data/assets/pdf_file/0006/74706/E82995.pdf. Accessed August 19, 2021.
- Groene O, Kringos D, Sunol R. Seven Ways to Improve Quality and Safety in Hospitals. An Evidence Based Guide. Duque Collaboration; 2014. http://www.duque.eu/uploads/DUQuE_Seven_Ways_To_Improve_ Quality_And_Safety_2014.pdf. Updated January, 2014. Accessed August 19. 2021.
- Mathes T, Pieper D, Morche J, Polus S, Jaschinski T, Eikermann M. Pay for performance for hospitals. *Cochrane Database Syst Rev.* 2019; 7(7):CD011156. doi:10.1002/14651858.CD011156.pub2
- Schwierz C. Cost-Containment Policies in Hospital Expenditure in the European Union (No. 037). European Commission; 2016. https:// ec.europa.eu/info/sites/default/files/dp037_en.pdf. Accessed August 19,

2021.

- Tikkanen R, Osborn R, Mossialos E, Djordjevic A, Wharton G. International Profiles of Health Care Systems. The Commonwealth Fund; 2020. https:// www.commonwealthfund.org/sites/default/files/2020-12/International_ Profiles_of_Health_Care_Systems_Dec2020.pdf. Accessed August 19, 2021
- Kocsis V, Koning P, Mot E. General Hospitals in Financial Distress. Reconsidering Government Intervention. CPB Background Document. Den Haag: Netherlands Bureau for Economic Policy Analysis; 2011. https://www.cpb.nl/sites/default/files/publicaties/download/cpb-background-document-general-hospitals-financial-distress-july2011_0. pdf. Accessed August 19, 2021.
- Dubas-Jakóbczyk K, Albreht T, Behmane D, et al. Hospital reforms in 11 Central and Eastern European countries between 2008 and 2019: a comparative analysis. *Health Policy*. 2020;124(4):368-379. doi:10.1016/j. healthpol.2020.02.003
- Williams D Jr, Reiter KL, Pink GH, Holmes GM, Song PH. Rural hospital mergers increased between 2005 and 2016-what did those hospitals look like? *Inquiry*. 2020;57:46958020935666. doi:10.1177/0046958020935666
- Schreyögg J, Stargardt T. The trade-off between costs and outcomes: the case of acute myocardial infarction. *Health Serv Res.* 2010;45(6 Pt 1):1585-1601. doi:10.1111/j.1475-6773.2010.01161.x
- McLoughlin V, Leatherman S. Quality or financing: what drives design of the health care system? Qual Saf Health Care. 2003;12(2):136-142. doi:10.1136/qhc.12.2.136
- Jamalabadi S, Winter V, Schreyögg J. A systematic review of the association between hospital cost/price and the quality of care. Appl Health Econ Health Policy. 2020;18(5):625-639. doi:10.1007/s40258-020-00577-6
- Barnes M, Oner N, Ray MN, Zengul FD. Exploring the association between quality and financial performance in U.S. hospitals: a systematic review. J Health Care Finance. 2017;44(2):1-32.
- Beauvais B, Wells R. Does money really matter? A review of the literature on the relationships between healthcare organization finances and quality. Hosp Top. 2006;84(2):20-28. doi:10.3200/htps.84.2.20-29
- Faber M, Bosch M, Wollersheim H, Leatherman S, Grol R. Public reporting in health care: how do consumers use quality-of-care information? A systematic review. Med Care. 2009;47(1):1-8. doi:10.1097/ MLR.0b013e3181808bb5
- Victoor A, Delnoij DM, Friele RD, Rademakers JJ. Determinants of patient choice of healthcare providers: a scoping review. BMC Health Serv Res. 2012;12:272. doi:10.1186/1472-6963-12-272
- Pope DG. Reacting to rankings: evidence from "America's Best Hospitals".
 JHealth Econ. 2009;28(6):1154-1165. doi:10.1016/j.jhealeco.2009.08.006
- Cashin C, Chi YL, Smith PC, Borowitz M, Thomson S. Paying for performance in health care. In: *Implications for Health System Performance and Accountability*. New York: Open University Press; 2014.
- Milstein R, Schreyoegg J. Pay for performance in the inpatient sector: a review of 34 P4P programs in 14 OECD countries. *Health Policy*. 2016;120(10):1125-1140. doi:10.1016/j.healthpol.2016.08.009
- Arksey H, O'Malley L. Scoping studies: towards a methodological framework. Int J Soc Res Methodol. 2005;8(1):19-32. doi:10.1080/1364557032000119616
- Levac D, Colquhoun H, O'Brien KK. Scoping studies: advancing the methodology. *Implement Sci.* 2010;5:69. doi:10.1186/1748-5908-5-69
- Tricco AC, Lillie E, Zarin W, et al. PRISMA extension for scoping reviews (PRISMA-ScR): checklist and explanation. *Ann Intern Med.* 2018; 169(7):467-473. doi:10.7326/m18-0850
- Open Science Framework project registration. https://osf.io/9hn7u. Accessed August 19, 2021.
- Dubas-Jakóbczyk K, Kocot E, Tambor M, Quentin W. The association between hospital financial performance and the quality of care-a scoping review protocol. Syst Rev. 2021;10(1):221. doi:10.1186/s13643-021-01778-3
- 27. Gapenski LC, Pink GH. *Understanding Healthcare Financial Management*. Chicago: Health Administration Press; 2015.
- Donabedian A. The quality of care. How can it be assessed? *JAMA*. 1988; 260(12):1743-1748. doi:10.1001/jama.260.12.1743
- Dubas-Jakóbczyk K, Kocot E, Tambor M, Kostrzewska O, Szetela P, Quentin W. Hospital financial performance and quality of care—a scoping review of empirical studies. *Eur J Public Health*. 2021;31(Suppl 3): ckab165.332. doi:10.1093/eurpub/ckab165.332
- 30. Chakraborty S. Healthcare quality and hospital financial performance:

- a multilevel framework. *Operations and Supply Chain Management: An International Journal*. 2020;13(3):233-243. doi:10.31387/oscm0420265
- Fleming ST, Boles KE. Financial and clinical performance: bridging the gap. Health Care Manage Rev. 1994;19(1):11-17.
- Holt HD, Clark J, DelliFraine J, Brannon D. Organizing for performance: what does the empirical literature reveal about the influence of organizational factors on hospital financial performance? Adv Health Care Manag. 2011;11:21-62. doi:10.1108/s1474-8231(2011)0000011006
- Zengul FD, Weech-Maldonado R, Savage GT. Technological innovations and hospital performance: a systematic review of the literature. *Innov* Entrep Health. 2014;1:13-26. doi:10.2147/ieh.s63131
- Oner N, Zengul FD, Ozaydin B, Pallotta RA, Weech-Maldonado R. Organizational and environmental factors associated with hospital financial performance: a systematic review. J Health Care Finance. 2016;43(2):13-37.
- Cusack S. The Impact of Quality on Financial Performance of Acute Care Hospitals [dissertation]. Philadelphia: University of the Sciences in Philadelphia; 2012.
- Glover G. Relationships Between Nursing Resources, Uncompensated Care, Hospital Profitability, and Quality of Care [dissertation]. Minneapolis: Walden University; 2019.
- Alexander JA, Weiner BJ, Griffith J. Quality improvement and hospital financial performance. J Organ Behav. 2006;27(7):1003-1029. doi:10.1002/job.401
- Ammori JB, Pelletier SJ, Lynch R, et al. Incremental costs of post-liver transplantation complications. J Am Coll Surg. 2008;206(1):89-95. doi:10.1016/j.jamcollsurg.2007.06.292
- Ammori JB, Pelletier SJ, Mathur A, et al. Financial implications of surgical complications in pediatric liver transplantation. *Pediatr Transplant*. 2008; 12(2):174-179. doi:10.1111/j.1399-3046.2007.00783.x
- Asagbra OE, Zengul FD, Burke D. Patient engagement functionalities in U.S. hospitals: is early adoption associated with financial performance? *J Healthc Manag*. 2019;64(6):381-396. doi:10.1097/jhm-d-18-00095
- Beauvais B, Richter JP, Kim FS. Doing well by doing good: Evaluating the influence of patient safety performance on hospital financial outcomes. *Health Care Manage Rev.* 2019;44(1):2-9. doi:10.1097/ hmr.00000000000000163
- Brooks M, Beauvais BM, Kruse CS, et al. Accreditation and certification: do they improve hospital financial and quality performance? *Healthcare* (Basel). 2021;9(7):887. doi:10.3390/healthcare9070887
- Clement RC, Kheir MM, Derman PB, et al. What are the economic consequences of unplanned readmissions after TKA? Clin Orthop Relat Res. 2014;472(10):3134-3141. doi:10.1007/s11999-014-3795-3
- Dimick JB, Weeks WB, Karia RJ, Das S, Campbell DA Jr. Who pays for poor surgical quality? Building a business case for quality improvement. *J Am Coll Surg*. 2006;202(6):933-937. doi:10.1016/j.jamcollsurg.2006.02.015
- Eappen S, Lane BH, Rosenberg B, et al. Relationship between occurrence of surgical complications and hospital finances. *JAMA*. 2013; 309(15):1599-1606. doi:10.1001/jama.2013.2773
- Englesbe MJ, Dimick J, Mathur A, et al. Who pays for biliary complications following liver transplant? A business case for quality improvement.
 Am J Transplant. 2006;6(12):2978-2982. doi:10.1111/j.1600-6143.2006.01575.x
- Everhart D, Neff D, Al-Amin M, Nogle J, Weech-Maldonado R. The effects of nurse staffing on hospital financial performance: competitive versus less competitive markets. *Health Care Manage Rev.* 2013;38(2):146-155. doi:10.1097/HMR.0b013e318257292b
- Flynn DN, Speck RM, Mahmoud NN, David G, Fleisher LA. The impact of complications following open colectomy on hospital finances: a retrospective cohort study. *Perioper Med (Lond)*. 2014;3(1):1. doi:10.1186/2047-0525-3-1
- Harkey J, Vraciu R. Quality of health care and financial performance: is there a link? Health Care Manage Rev. 1992;17(4):55-63.
- Healy MA, Mullard AJ, Campbell DA Jr, Dimick JB. Hospital and payer costs associated with surgical complications. *JAMA Surg*. 2016;151(9):823-830. doi:10.1001/jamasurg.2016.0773
- Hegji CE, Self DR, Findley CS. The link between hospital quality and services profitability. Int J Pharm Healthc Mark. 2007;1(4):290-303. doi:10.1108/17506120710840143
- Hegji CE, Self DR. The impact of hospital quality on profits, volume, and length of stay. Health Mark Q. 2009;26(3):209-223. doi:10.1080/07359680903263615

- Hegji CE. Correlates of hospital quality: a preliminary study. Econ Bull. 2006:9(4):1-13.
- Ho D, Lynch RJ, Ranney DN, Magar A, Kubus J, Englesbe MJ. Financial impact of surgical site infection after kidney transplantation: implications for quality improvement initiative design. *J Am Coll Surg*. 2010;211(1):99-104. doi:10.1016/j.jamcollsurg.2010.02.055
- Irwin JG, Hoffman JJ, Lamont BT. The effect of the acquisition of technological innovations on organizational performance: a resourcebased view. J Eng Technol Manage. 1998;15(1):25-54. doi:10.1016/ s0923-4748(97)00028-3
- Kodera T, Yoneda K. Hospital accreditation and financial conditions of public hospitals: Evidence from hospitals in Chubu. *J Econ Econ Educ Res.* 2015;16(3):97-106.
- Li LX, Collier DA. The role of technology and quality on hospital financial performance. *Int J Serv Ind Manag.* 2000;11(3):202-224. doi:10.1108/09564230010340715
- Lim JS, Lim KS, Heinrichs JH, Al-Aali K, Aamir A, Qureshi MI. The role of hospital service quality in developing the satisfaction of the patients and hospital performance. *Manag Sci Lett.* 2018;8(12):1353-1362. doi:10.5267/j.msl.2018.9.004
- Maiga AS, Jacobs FA. Leadership, nonfinancial, and financial outcomes: the case of community hospitals. *Account Public Interest*. 2009;9(1):166-190. doi:10.2308/api.2009.9.1.166
- McCue M, Mark BA, Harless DW. Nurse staffing, quality, and financial performance. J Health Care Finance. 2003;29(4):54-76.
- Nelson EC, Rust RT, Zahorik A, Rose RL, Batalden P, Siemanski BA. Do patient perceptions of quality relate to hospital financial performance? J Health Care Mark. 1992;12(4):6-13.
- Nevola A, Pace C, Karim SA, Morris ME. Revisiting 'the determinants of hospital profitability' in Florida. J Health Care Finance. 2016;43(2):38-60.
- 63. Parente ST, Dunbar JL. Is health information technology investment related to the financial performance of U.S. hospitals? An exploratory analysis. *Int J Healthc Technol Manag.* 2001;3(1):48-58. doi:10.1504/ijhtm.2001.001104
- Reiter KL, Harless DW, Pink GH, Mark BA. Minimum nurse staffing legislation and the financial performance of California hospitals. Health Serv Res. 2012;47(3 Pt 1):1030-1050. doi:10.1111/j.1475-6773.2011.01356.x
- Richter JP, Muhlestein DB. Patient experience and hospital profitability: Is there a link? Health Care Manage Rev. 2017;42(3):247-257. doi:10.1097/ hmr.000000000000105
- Self DR, Hegji CE, Self RM. Alternative quality measures and profitability of hospital inpatient services offered. *J Hosp Mark Public Relations*. 2010;20(1):2-13. doi:10.1080/15390940903450917
- Upadhyay S, Stephenson AL, Smith DG. Readmission rates and their impact on hospital financial performance: a study of Washington hospitals. *Inquiry*. 2019;56:46958019860386. doi:10.1177/0046958019860386
- Wang T, Wang Y, McLeod A. Do health information technology investments impact hospital financial performance and productivity? *Int J Account Inf* Syst. 2018;28:1-13. doi:10.1016/j.accinf.2017.12.002
- Wright JD, Tergas AI, Hou JY, et al. Effect of regional hospital competition and hospital financial status on the use of robotic-assisted surgery. *JAMA* Surg. 2016;151(7):612-620. doi:10.1001/jamasurg.2015.5508
- Zhao M, Hamadi H, Rob Haley D, White-Williams C, Liu X, Spaulding A. The relationship between health information technology laboratory tracking systems and hospital financial performance and quality. Hosp Top. 2019;97(3):99-106. doi:10.1080/00185868.2019.1623735
- Dong GN. Performing well in financial management and quality of care: evidence from hospital process measures for treatment of cardiovascular disease. BMC Health Serv Res. 2015;15:45. doi:10.1186/s12913-015-0690-x
- Encinosa WE, Bernard DM. Hospital finances and patient safety outcomes. *Inquiry*. 2005;42(1):60-72. doi:10.5034/inquiryjrnl_42.1.60
- Ginn GO, Shen JJ, Moseley CB. Hospital financial position and the adoption of electronic health records. *J Healthc Manag*. 2011;56(5):337-350. doi:10.1097/00115514-201109000-00009
- Kazley AS, Ozcan YA. Organizational and environmental determinants of hospital EMR adoption: a national study. *J Med Syst.* 2007;31(5):375-384. doi:10.1007/s10916-007-9079-7
- Lindrooth RC, Konetzka RT, Navathe AS, Zhu J, Chen W, Volpp K. The impact of profitability of hospital admissions on mortality. *Health Serv Res*. 2013;48(2 Pt 2):792-809. doi:10.1111/1475-6773.12026

- 76. Ly DP, Jha AK, Epstein AM. The association between hospital margins, quality of care, and closure or other change in operating status. J Gen Intern Med. 2011;26(11):1291-1296. doi:10.1007/s11606-011-1815-5
- Menachemi N. Burkhardt J. Shewchuk R. Burke D. Brooks RG. Hospital information technology and positive financial performance: a different approach to finding an ROI. J Healthc Manag. 2006;51(1):40-58. doi:10.1097/00115514-200601000-00008
- Nagendran M, Kiew G, Raine R, Atun R, Maruthappu M. Financial performance of English NHS trusts and variation in clinical outcomes: a longitudinal observational study. BMJ Open. 2019;9(1):e021854. doi:10.1136/bmiopen-2018-021854
- Navathe AS, Volpp KG, Konetzka RT, et al. A longitudinal analysis of the impact of hospital service line profitability on the likelihood of readmission. Med Care Res Rev. 2012;69(4):414-431. doi:10.1177/1077558712441085
- Shen JJ, Ginn GO. Financial position and adoption of electronic health records: a retrospective longitudinal study. J Health Care Finance. 2012;38(3):61-77.
- Zhao M, Bazzoli GJ, Clement JP, Lindrooth RC, Nolin JM, Chukmaitov AS. Hospital staffing decisions: does financial performance matter? Inquiry. 2008;45(3):293-307. doi:10.5034/inquiryjrnl 45.03.293
- Bazzoli GJ, Clement JP, Lindrooth RC, et al. Hospital financial condition and operational decisions related to the quality of hospital care. Med Care Res Rev. 2007;64(2):148-168. doi:10.1177/1077558706298289
- Nguyen OK, Halm EA, Makam AN. Relationship between hospital financial performance and publicly reported outcomes. J Hosp Med. 2016; 11(7):481-488. doi:10.1002/jhm.2570
- Turner JS, Broom KD, Counte MA. Is there a relationship between value-based purchasing and hospital profitability? An exploratory study of Missouri hospitals. Health Serv Res Manag Epidemiol. 2015: 2:2333392815606096. doi:10.1177/2333392815606096
- Akinleye DD, McNutt LA, Lazariu V, McLaughlin CC. Correlation between hospital finances and quality and safety of patient care. PLoS One. 2019;14(8):e0219124. doi:10.1371/journal.pone.0219124
- Bazzoli GJ, Chen HF, Zhao M, Lindrooth RC. Hospital financial condition and the quality of patient care. Health Econ. 2008;17(8):977-995. doi:10.1002/hec.1311
- Cleverley WO, Harvey RK. Is there a link between hospital profit and quality? Healthc Financ Manage. 1992;46(9):40-42.
- Collum TH, Menachemi N, Sen B. Does electronic health record use improve hospital financial performance? Evidence from panel data. Health Care Manage Rev. 2016;41(3):267-274. doi:10.1097/ hmr.0000000000000068
- Cowan MJ, Shapiro M, Hays RD, et al. The effect of a multidisciplinary hospitalist/physician and advanced practice nurse collaboration on hospital costs. J Nurs Adm. 2006;36(2):79-85. doi:10.1097/00005110-
- Crowe D, Garman AN, Li CC, Helton J, Anderson MM, Butler P. Leadership development practices and hospital financial outcomes. Health Serv Manage Res. 2017;30(3):140-147. doi:10.1177/0951484817702564
- Dauser B. Hartig N. Vedadineiad M. Kirchner E. Trummer F. Herbst F. Robotic-assisted repair of complex ventral hernia: can it pay off? J Robot Surg. 2021;15(1):45-52. doi:10.1007/s11701-020-01078-3
- Hsia DC, Ahern CA. Good quality care increases hospital profits under prospective payment. Health Care Financ Rev. 1992;13(3):17-26.
- Jenks PJ, Laurent M, McQuarry S, Watkins R. Clinical and economic burden of surgical site infection (SSI) and predicted financial consequences of elimination of SSI from an English hospital. J Hosp 2014;86(1):24-33. doi:10.1016/j.jhin.2013.09.012
- Karim SA, Pink GH, Reiter KL, Holmes GM, Jones CB, Woodard EK, The effect of the magnet recognition signal on hospital financial performance. J Healthc Manag. 2018;63(6):e131-e146. doi:10.1097/jhm-d-17-00215

- 95. Langland-Orban B, Gapenski LC, Vogel WB. Differences in characteristics of hospitals with sustained high and sustained low profitability. Hosp Health Serv Adm. 1996;41(3):385-399.
- 96. Pirson M, Leclercq P, Jackson T, Leclercq M, Garrino M, Sion C. Financial consequences of hospital-acquired bacteraemia in three Belgian hospitals in 2003 and 2004. J Hosp Infect. 2008;68(1):9-16. doi:10.1016/j.
- 97. Newhouse JP. Toward a theory of nonprofit institutions: an economic model of a hospital. Am Econ Rev. 1970;60(1):64-74.
- 98. Hoerger TJ. 'Profit' variability in for-profit and not-for-profit hospitals. J Health Econ. 1991;10(3):259-289. doi:10.1016/0167-6296(91)90030-q
- Barney J. Firm resources and sustained competitive advantage. J1991;17(1):99-120. doi:10.1177/014920639101700108
- 100. Pfeffer J, Salancik C. The External Control of Organizations: A Resource Dependence Perspective. New York: Harper& Row; 1978.
- 101. Zinoviev R, Krumholz HM, Ciccarone R, Antle R, Forman HP. Multicentre methodological study to create a publicly available score of hospital financial standing in the USA. BMJ Open. 2021;11(7):e046500. doi:10.1136/bmjopen-2020-046500
- 102. Landry AY, Landry RJ 3rd. Factors associated with hospital bankruptcies: a political and economic framework. J Healthc Manag. 2009;54(4):252-271. doi:10.1097/00115514-200907000-00007
- 103. Liu LL, Jervis KJ, Younis MZ, Forgione DA. Hospital financial distress, recovery and closure: managerial incentives and political costs. J Public Budg Account Financ Manag. 2011;23(1):31-68. doi:10.1108/jpbafm-23-01-2011-b002
- 104. KaufmanHall. COVID-19 in 2021: The Potential Effect on Hospital https://www.aha.org/system/files/media/file/2021/02/KH-Revenues. 2021-COVID-Impact-Report FINAL.pdf. Published February, 2021. Accessed August 19, 2021.
- 105. Healthcare Cost Report Information System. https://www.cms.gov/ Research-Statistics-Data-and-Systems/Downloadable-Public-Use-Files/ Cost-Reports. Updated October 22, 2021. Accessed August 19, 2021.
- 106. American Hospital Association (AHA). Data & Statistics (2021). https:// www.ahadata.com/topics/statistics. Accessed August 19, 2021.
- 107. Centers for Medicare and Medicaid Services (CMS). https://www.cms. gov/Medicare/Quality-Initiatives-Patient-Assessment-Instruments/ HospitalQualityInits/HospitalCompare. Updated September 17, 2019. Accessed August 19, 2021.
- 108. Statewide Planning and Research Cooperative System (SPARCS) for the state of New York. https://www.health.ny.gov/statistics/sparcs/. Updated September, 2019. Accessed August 19, 2021.
- 109. Cacace M, Geraedts M, Berger E. Public reporting as a quality strategy. In: Busse R, Klazinga N, Panteli D, Quentin W, eds. Improving Healthcare Quality in Europe: Characteristics, Effectiveness and Implementation of Different Strategies. The European Observatory on Health Systems and Policies, OECD; 2019. p. 331-356.
- 110. Dubas-Jakóbczyk K, Kocot E, Kozieł A. Financial performance of public hospitals: a cross-sectional study among Polish providers. Int J Environ Res Public Health. 2020;17(7):2188. doi:10.3390/ijerph17072188
- 111. Peters MD, Godfrey CM, Khalil H, McInerney P, Parker D, Soares CB. Guidance for conducting systematic scoping reviews. Int J Evid Based
- 112. Berg RC, Nanavati J. Realist review: current practice and future prospects. J Res Pract. 2016;12(1):1-28.
- 113. Pawson R, Greenhalgh T, Harvey G, Walshe K. Realist review--a new method of systematic review designed for complex policy interventions. J Health Serv Res Policy. 2005;10 Suppl 1:21-34. doi:10.1258/1355819054308530